UPK Tips & Tricks How We Make UPK Work for Us!

Session #27415 March 2, 2010





Kelley Barton

Florida State University ERP Training & Communications Lead

Background in Education Experience in Content Development, Management, and Educational Instruction



Florida State University



Current enrollment 40,255 Over 13,000

Over 13,000 employees

Florida State University




• UPK 3.5.1 - August 2009

- FIN 9.0 April 2009
- HCM 9.0 October 2008
- EPM 9.0 October 2008
- OBIEE 10.1.3.4 April 2009
- Portal 9.0 November 2007
- Student System Coming Soon!













Prior to UPK Acquisition UPK of UPK Mastery!



Training Prior to UPK

- Word document job aids
- Disorganized content/formats
- Instructor-led training sessions

W-2 Reissue Request

Purpose

This job aid outlines the basic steps to requesting a reissue of your W-2 statement.

Navigation

Self Service > Payroll and Compensation > W-2 Reissue Request Or use the center navigation



Step 1

To request a reissue of your W-2 statement, review your Tax Address by using the Address Drop Down Box. Select the W2 request year.

Click Submit.

W-2 Reissue Request Julia Roberts	Social Security #:	100-00-0001
Home Address		
P.O. Box 1001		
Tallahassee FL 31316		
NO D-1 D		
	1005	
W-2 Reissue Request 'W2 Request for year:	2005	
	2005	×
'W2 Request for year:		×
'W2 Request for year:	2005 Hame Address Mailing Address	V







What Do They Want?

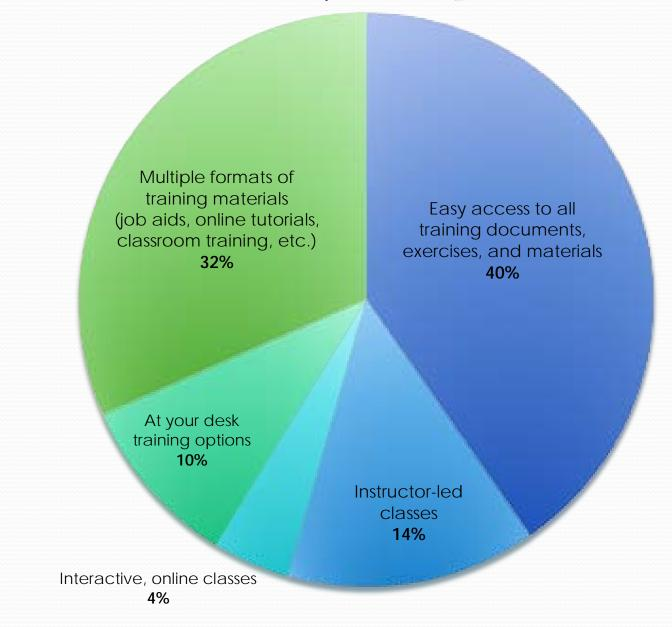
Ē





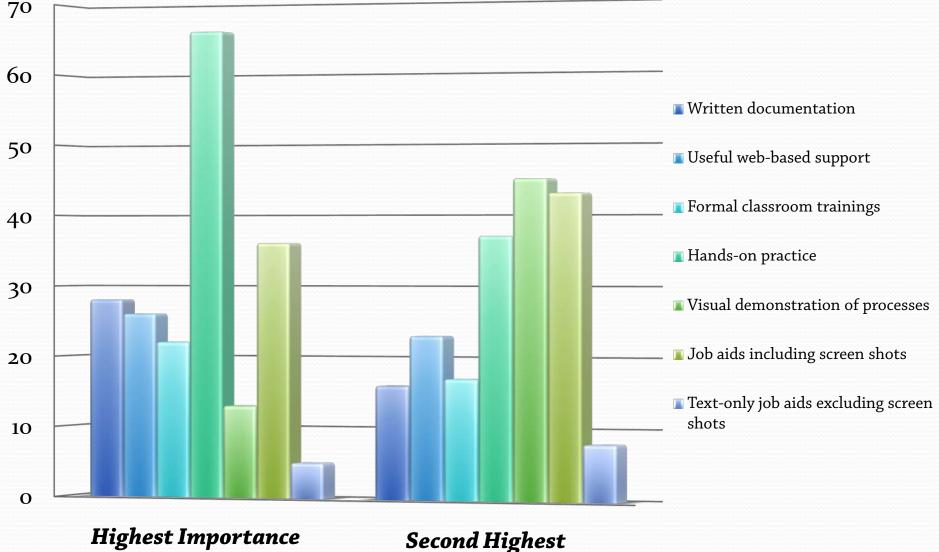


Aspects of Training of Highest Importance to Survey Participants





Most Effective Training Tools According to Survey Participants




Importance





So, Now What?



What is UPK?



- Oracle User Productivity Kit
 - Software used to record and play simulated online processes
 - Produces multiple publishing formats *simultaneously*:
 - Simulation modes (See It, Try It, Know It, Do It)
 - Printable guides
 - Testing documents








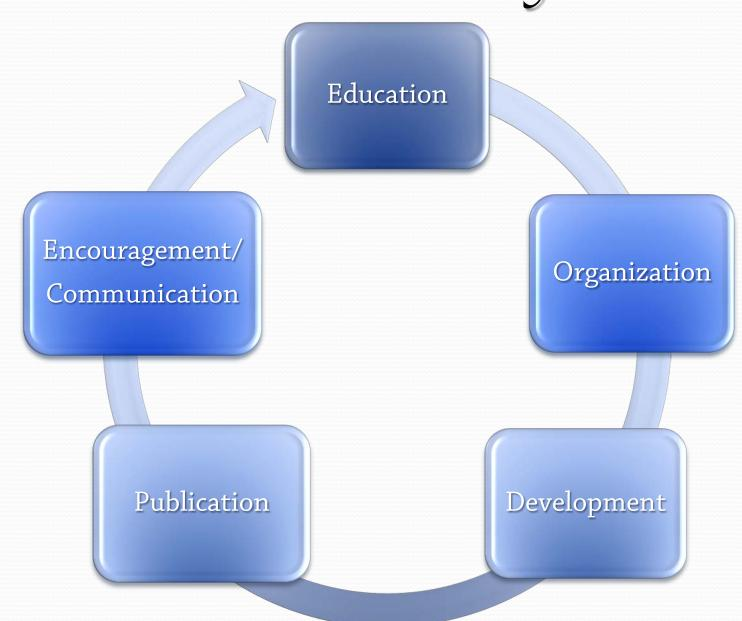
- Limited resources
- Limited developers
- Learning curve
- Limited licenses
- Large need

The Novice





Our UPK Life Cycle







"There's a way to do it better find it."

- Thomas Edison



Tips & Tricks

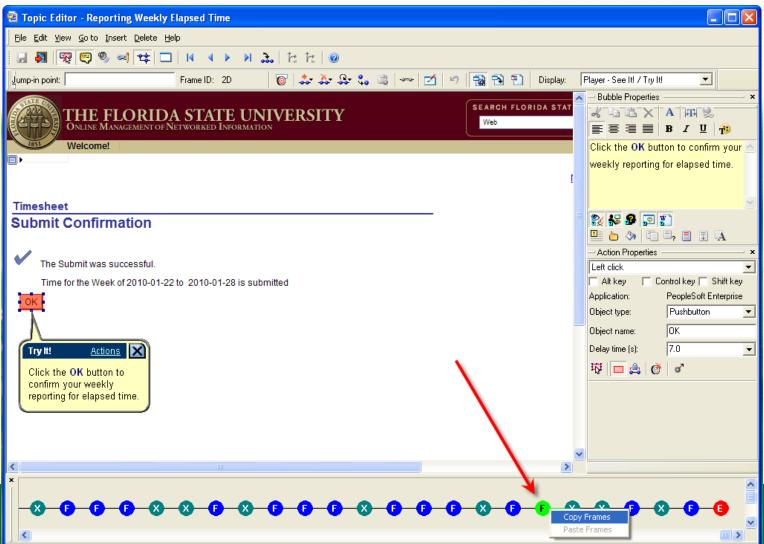


- Copy & Paste
- Screen Edits
- Auto Recording
- Options
- Time-Savers



Copy & Paste

Step 1 – Locate and copy frame





• Step 2 – Open new topic, locate placement

🗟 Topic Editor - Reporting Weekly Punch Time	
Elle Edit View Goto Insert Delete Help	
Jump-in point: 📃 Frame ID: 23 🔞 🍰 🍰 🥵 🖏 🖓 👘 Display:	Player - See It! / Try It!
THE FLORIDA STATE UNIVERSITY UNIVERSITY Web Welcome!	→ Bubble Properties → × ≪ → ☆ → ☆ × A HPA ⊗ E = = = B Z U 10 ×
<u> </u>	
Timesheet	2 5 9 🤉 🖌
Seminole, Susie Employee ID: 000076357	
Job Title: Accounting Assistant Employee Record Number: 1 Select Employee	- Action Properties
Psheet	Left click
Click for Instructions Inserts AFTER View By: Week ✓ Date: 01/22/2010 1 (Control of the second frame)	Alt key Control key Shift key Application: PeopleSoft Enterprise Object type: Pushbutton
Reported Hours: 4.000 Hours Scheduled Hours: 0.000 Hours	Object name: Submit
	Delay time (s): 5.0
From 01/22/2010 to 01/28/2010	🍄 🗖 🏩 💣 🖓
∫ Timesheet \ [::::) Punc	
Pund Select Day Date Status in Out In Out In Out Total	
Image: Second system Fri 1/22 Needs Approval 8:00:00AM 12:00:00PM 1700 4.0	
🛨 🖃 🗌 🖓 Sat 1/23 New	
×	<u>^</u>
	3

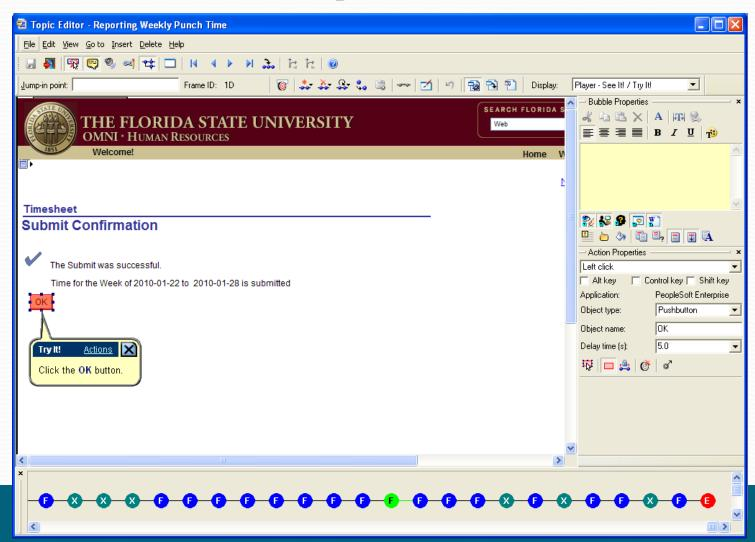


• Step 3 – Paste!

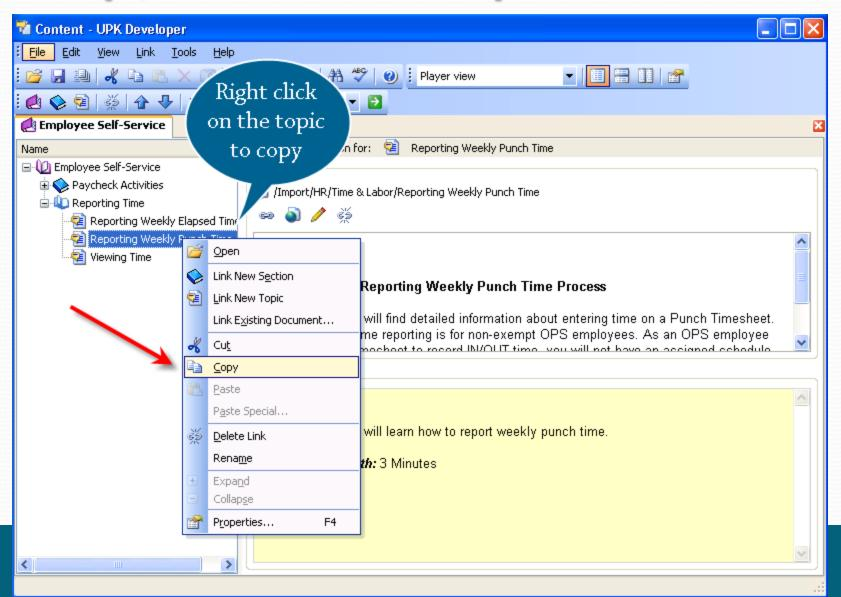
🔁 Topic Editor - Reporting Weekly Punch Time	
Eile Edit View Goto Insert Delete Help	
S S S S S S S S S S S S S S S S S S S	
Jump-in point 🛛 🛛 Frame ID: 23 🛛 🔞 🎝 🎝 🎝 🖓 🤹 🖓 🤹 🖓 👘 🖄 🖄 Display:	Player - See It! / Try It!
THE FLORIDA STATE UNIVERSITY ONLINE MANAGEMENT OF NETWORKED INFORMATION	 → Bubble Properties ★ ▲ ▲ ★ ▲ ▲ ★ ▲ ▲ ★ ▲ ▲ ★ ▲ ▲ ★ ▲ ▲ ★ ▲ ▲ ★ ▲ ▲ ★ ▲ ▲ ★ ▲ ▲ ★ ▲ ▲ ★ ▲ ★ ▲ ★ ▲ ★ ▲ ★ ▲ ★ ▲ ▲ ★ ▲ ▲ ★ ▲ ▲ ★ ▲ ▲ ★ ▲ ▲ ▲ ★ ▲
Welcome! Home V	
1	
Timesheet	?₂ 縁 🥵 🔉 🝸
Seminole, Susie Employee ID: 000076357	
Job Title: Accounting Assistant Employee Record Number: 1 rn to Select Employee	- Action Properties
sed Timesheet	Left click
Click for Instructions	🗖 Alt key 📄 Control key 📄 Shift key
	Application: PeopleSoft Enterprise
View By: Week V Date: 01/22/2010 🕫 🕸 Refresh <<< Previous Week Next Week >>	Object type: Pushbutton
Reported Hours: 4.000 Hours Scheduled Hours: 0.000 Hours	Object name: Submit
	Delay time (s): 5.0
From 01/22/2010 to 01/28/2010	段 🗖 🍰 💣 🧭
Timesheet	
Punc Select Day Date Status In Out In Out In Out Total	
Image: Head Section 1/22 Needs Approval 8:00:00AM 12:00:00PM 1:00:00PM 1700 4.0	
<pre></pre>	
×	~
	~ ~ ~ ~ ~ ~ ~
Paste Fran	

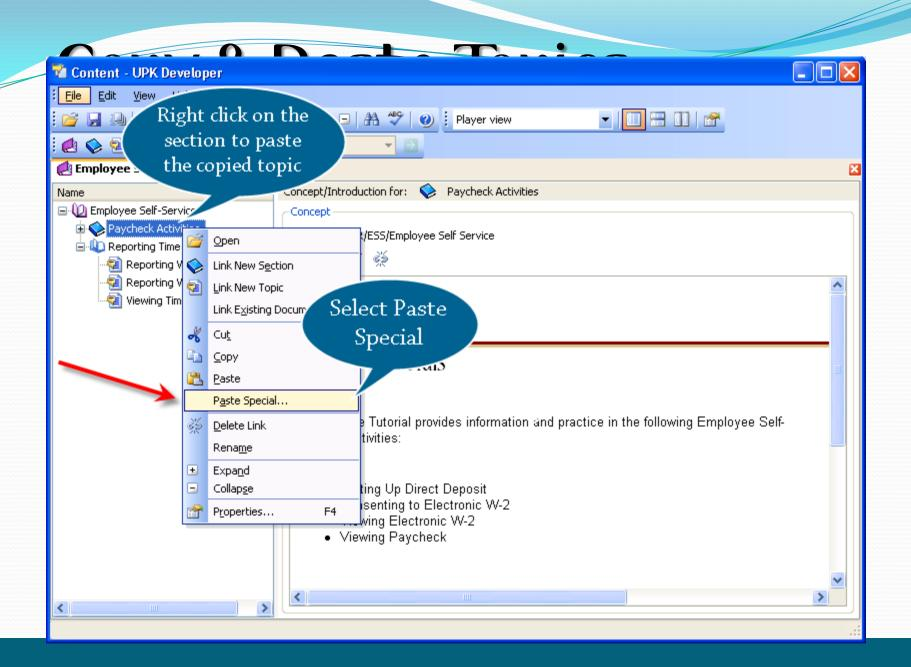


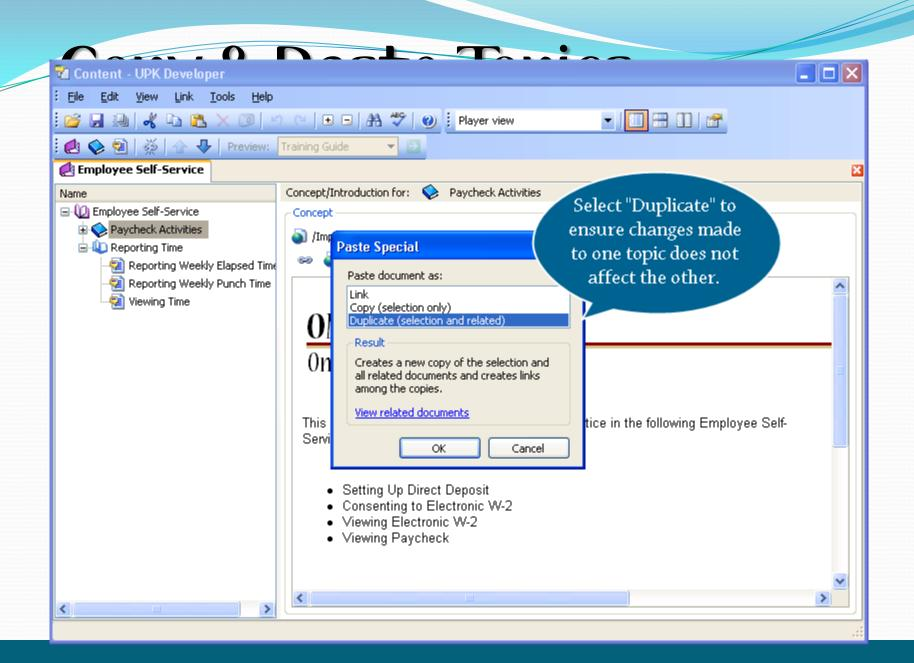
Step 4 - Boom!



Copy & Paste Topics



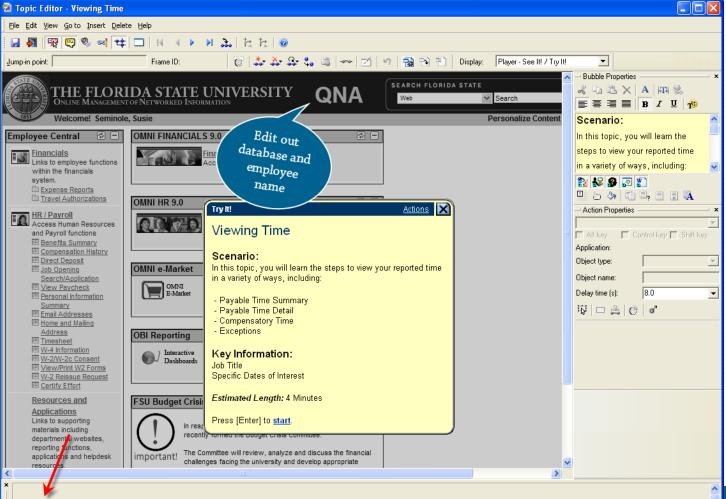




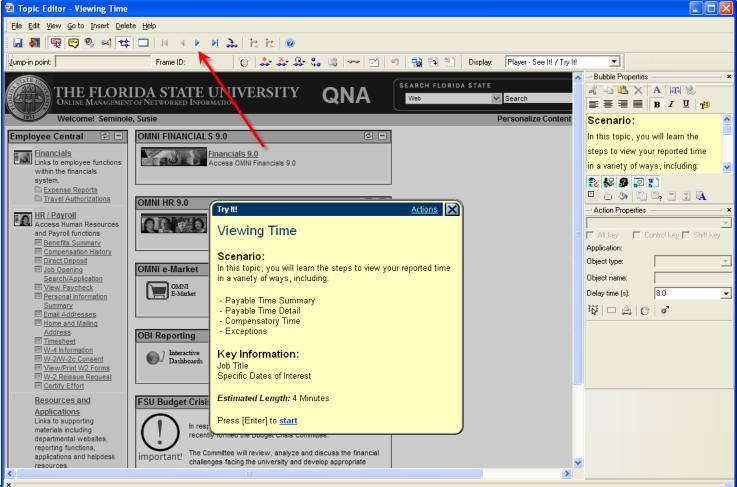
Copy & Paste Topics

Elect View Link Tools Help Image: Self-Service Image: Self-Service Image: Self-Service
Preview: Training Guide Employee Self-Service Name Deprove Self-Service Topic now appears In new section to Paycheck Activities Introduction Weekly Punch Time Setting Up Direct Depo. Weekly Punch Time Weekly Punch T
Employee Self-Service Topic now appears Reporting Weekly Punch Time Paycheck Activities in new section to revise as needed. Setting Up Direct Depo. revise as needed. revise as needed. Viewing Electronic W-2 Viewing Paycheck Overview: Reporting Weekly Punch Time Overview: In this topic, you will find detailed information about entering time on a Punch Timesheet. This method of time reporting is for non-exempt OPS employees. As an OPS-amplayee what is using a timesheet to record IbUOLIT time. Viewing Time Introduction
Employee Self-Service Topic now appears Reporting Weekly Punch Time Paycheck Activities in new section to revise as needed. Setting Up Direct Depo. revise as needed. revise as needed. Viewing Electronic W-2 Viewing Paycheck Overview: Reporting Weekly Punch Time Overview: In this topic, you will find detailed information about entering time on a Punch Timesheet. This method of time reporting is for non-exempt OPS employees. As an OPS-amplayee what is using a timesheet to record IbUOLIT time. Viewing Time Introduction
 Concention to revise as needed. Paycheck Activities Setting Up Direct Depo. Consenting to Electronic W-2 Viewing Electronic W-2 Viewing Paycheck Reporting Weekly Punch Time Reporting Weekly Elapsed Time Reporting Weekly Punch Time In this topic, you will find detailed information about entering time on a Punch Timesheet. This method of time reporting is for non-exempt OPS employees. As an OPS omnlevee where is using a timecheat to record IN/OUTT time. vou will not have an Introduction
Estimated Length: 3 Minutes

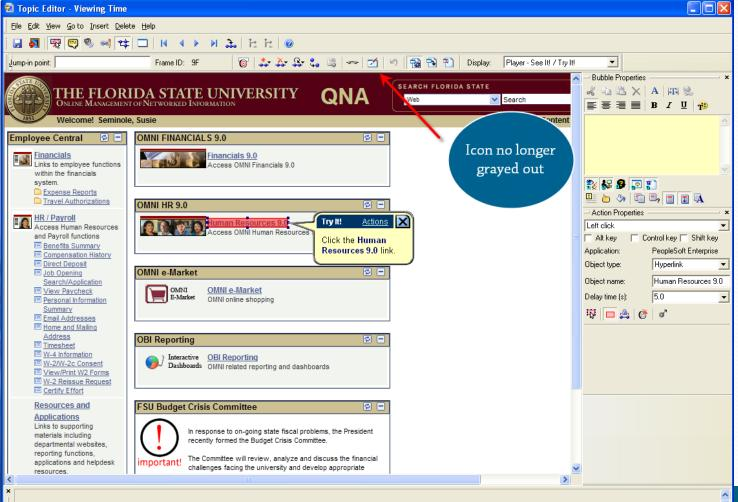
Edit/Paint/Snag-It grayed out frames



Start Frame – Step 1 Go to Next Frame







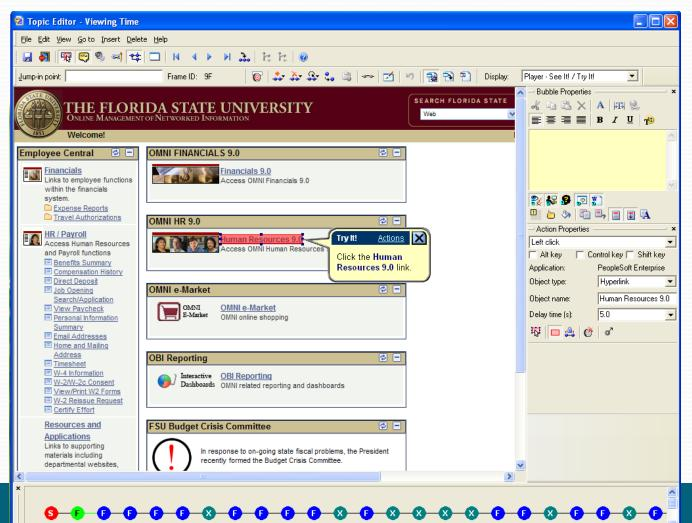
Step 3 – Edit as needed



Step 4 – Save & Close



Step 5 – Automatically imports changes into UPK!



End Frame Edit

🗟 Topic Editor - Viewing Time		
File Edit View Goto Insert Delete Help		
🔜 🋐 🙀 😋 🌒 🛋 😫 🗔 🚺 🔺 🕨 🛛	ふ たた @	
Jump-in point: Frame ID: 4	💿 😓 🎝 😓 🖏 🛤 🛩 🗹 🕫 🔂 🎦 Display. 🛛 Player - See Itil / Try Itil	▼
THE FLORIDA STATE U OMNI * HUMAN RESOURCES	NIVERSITY Veb Search	Bubble Properties × \mathcal{C} \mathcal{C} <
Velcome!	Edit Home Worklist Favorites Si	Congratulations!
	screenshot	You have completed this topic.
Menu 🔁 🗖 🗙	icon available	
Search:		
D My Favorites		₹ 🖗 👂 🗟 🐒
D Self Service		
Effort Reporting Manager Self Service		Action Properties X
▷ eORR Online Role Request		Alt key 🔽 Control key 🗖 Shift key
Recruiting Workforce Administration		Application:
Benefits Compensation		Object type:
D Time and Labor	Try It! Actions	Object name:
Payroll for North America Workforce Development	Viewing Time	Delay time (s): 5.0
Organizational Development Workforce Monitoring		\$\$ 🗆 🚑 Ø ø
▷ Set Up HRMS	Congratulations! You have completed this topic.	
Set Up SACR Worklist		
▷ Tree Manager ▷ Reporting Tools	Press [Enter] to <u>finish</u> .	
D PeopleTools		
- <u>OMNI Portal Home</u> - Careers		
- My Personalizations - My System Profile		
<		
×		
0 0 0 0 0 0 0		

Automatic Recording



• Only available in 3.5 + versions

Setup: Tools> Options> Recorder

 Record screens *without* pressing "PrintScreen" between each step!



Automatic Recording



🏙 Content - UPK I	Developer							
<u>File E</u> dit <u>V</u> iew	<u>T</u> ools <u>H</u> elp							
🚰 🗔 🚇 🔏 🛛	Spelling F7	🗉 🗆 👫 🦃 🕘 🗄	Details view	- 🔲 🖽 🛙	1 🕋			
Employee Self-Ser	😨 Profiles							
Folders	Convert from 2.x	▶ Name		1	Last Modified Date	Туре	Roles	
= ∃		i ini	port					
🗉 🧰 Import	Import	Sy:	stem					
🗉 🚞 System	Export	🕨 📄 Tra	ash					
🗄 🚞 Trash	Library Updates		dget Reports		9/9/2009 4:24:25 PM	Section		
	Customize Logo		partment Representatives		9/9/2009 4:24:26 PM	Section		
	Options		partmental Ledgers		9/9/2009 4:24:26 PM	Section		
			ancials Central Office		9/9/2009 4:24:26 PM	Module Module		
			man Resources Activities		9/9/2009 4:24:26 PM 9/9/2009 4:24:27 PM	Module		
			rentory		9/9/2009 4:24:27 PM	Section		
			o Information		9/9/2009 4:24:28 PM	Section		
			o Information		9/9/2009 4:24:28 PM	Section		
			INI BI Reporting		9/9/2009 4:24:28 PM	Module		
		🛛 💿 OM	INI FI		9/9/2009 4:24:29 PM	Web Page		
		🤙 OM	INI Financials		9/9/2009 4:24:29 PM	Module		
			INI Human Resources		9/9/2009 4:24:30 PM	Module		
			INI Security		9/9/2009 4:24:30 PM	Module		
			INI Security		9/9/2009 4:24:31 PM	Section		
			INI Security		9/9/2009 4:24:31 PM	Section		
			INI Training		9/9/2009 4:24:32 PM	Module		
			yroll and Compensation yroll Processing USA		9/9/2009 4:24:32 PM 9/9/2009 4:24:32 PM	Section Section		
			f Service		9/9/2009 4:24:32 PM 9/9/2009 4:24:33 PM	Section		
		V 261	I Dervice		9/9/2009 4:24:33 PM	Section		

Automatic Recording



🔁 Content - UPK Developer		×
<u>; File E</u> dit <u>V</u> iew <u>T</u> ools <u>H</u> elp		
i 🚰 🗔 🕘 🚜 🗈 🛍 🗙 🞯 🗠 🗠 🗉 🖬 🦃	🤊 🕐 🕴 Details view 🔹 🔲 📰 🔢 🖙	
		×
Folders	Name / Last Modified Date Type Roles Import System Trash Section Tion Department Representatives Turn on Tion Tion Departmental Ledgers Turn on Tion Tion	
Options	Automatic X	
On bottom "Recorder" option page Publishing Preview Recorder Spelling	VEnd Frame Recorder screenshot key PrintScreen Alt Ctrl Shift Time (in seconds) to hide recorder window before screen capture: 1 Open the Topic Editor Alt the end of recording At the end of recording After each screenshot Ianual ent tenter Image: Alter each screenshot	

Options

- Developer
 - Image Editor
- Auto-populates Paint as Image Editor

Options	
Options Category Developer General Content Defaults General Recorder Bubble Introduction/End Frame String Input Glossary Web Page Documents Business Process Job Aid Training Guide Instructor Manual Test Document HP Quality Center Player Publishing Preview Recorder Spelling	General Developer Settings Image Editor C:\Program Files\TechSmith\Snaglt 8\Snaglt32.exe Browse Sound Editor Image Settor Default Audio Format: Wav De Not Ask Again Breset Dialogs Some dialogs option that supp. this option restores trac.
	OK Cancel Apply



Options

- Content Defaults
 - Screen Resolution
 - Frame Delay
 - Text (Font, size)

Options	
Category	General
Developer General Content Defaults General Recorder Bubble Throduction/End Frame Glossary	Language: English Set screen Template: Standard · English Browse Screen resolution: 1024 × 768 × See It! Options Frame delay: 7.0 ×
Web Page Documents Business Process Job Aid Training Guide Instructor Manual Test Document HP Quality Center Player	Know It? Options Set frame Required percentage: 80 % Remediation options: (seconds) Level 1 · User told to try again. Level 2 · User provided with instructions. Level 3 · User provided with instructions plus action area.
Publishing Preview Recorder Spelling	Restore Defaults OK Cancel Apply



Time Savers



- Preparation!
- Map out navigation
- Outline Example
- Address Errors

Before Recording While Recording

- Minimize Tool Tips
- Protect employee confidentiality
- Scrolls/highlights

- Edit screen shots before inserting explanations
- Copy and paste
- Snag-It shortcuts

Editing



And the Reward...





Benefits of UPK

- Reduces Development Time
 - Simple creation of procedures
 - Produces relevant, simulated experiences
 - Delivers content in multiple formats from a single recording session
 - Designed for non-technical, subject matter experts
 - Automatically records text for each recorded step
 - Automates repetitive PeopleSoft terminology





Benefits of UPK

- Reduces Costs
 - Replaced the need for HR training database
 - Equips staff to confidently perform daily tasks
 - Enables just-in-time training accessibility
 - Reduces frequency staff are out-of-office for training
 - Supports and encourages individualized, self-paced learning
 - Eliminates wait time between classroom trainings
 - Reduces need for printed paper
 - Reduces the need for repetitive attendance in training sessions for users who experience difficulty completing tasks
 - Integrates off-site campuses and staff





Benefits of UPK

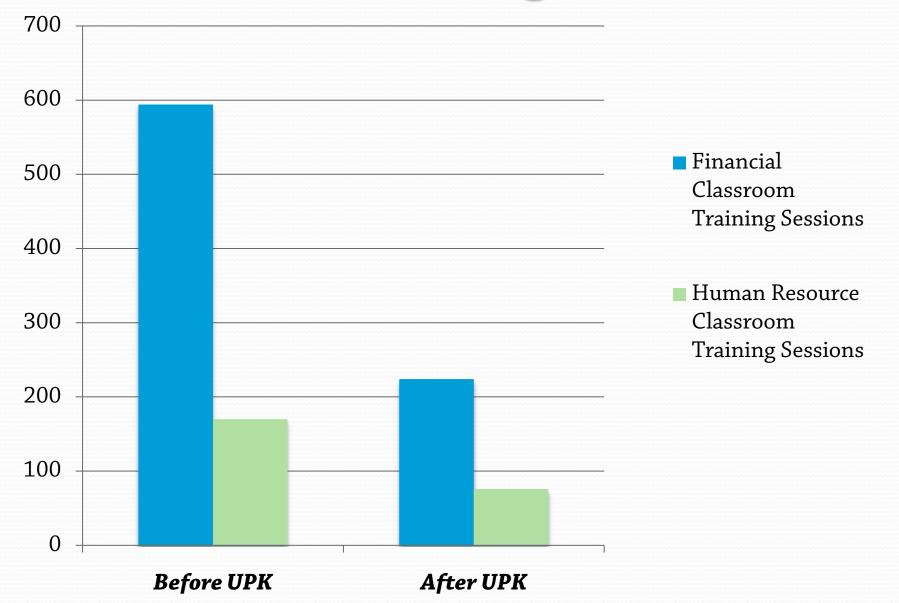


Improves Results

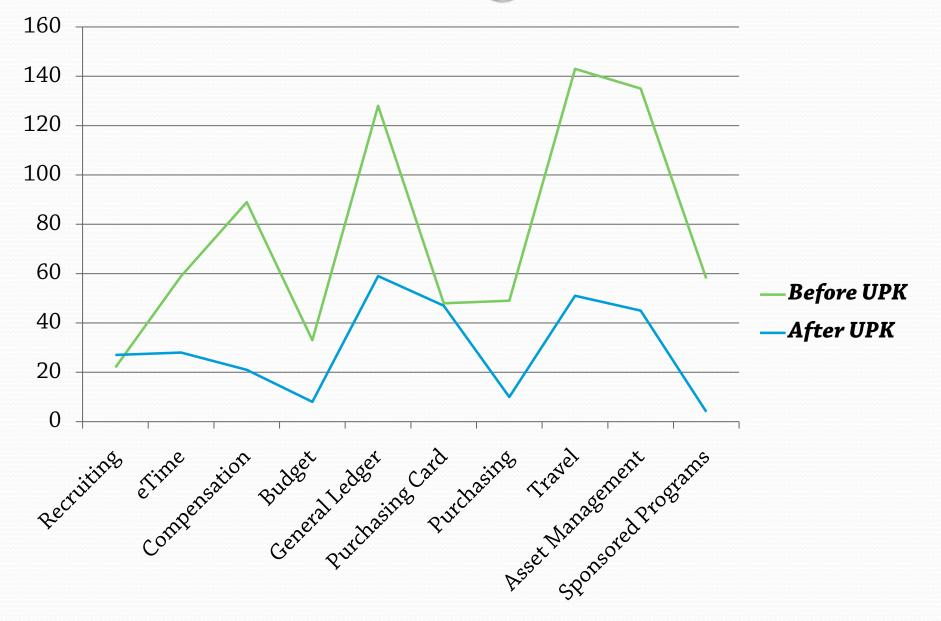
- Enables mobile just-in-time problem-solving
- Directs users to relevant content via PeopleSoft Help links and object recognition
- Emphasizes "whole picture" knowledge through integration of business policies, other related information, glossaries, etc. within content
- Builds user confidence
- Protects confidential data



Classroom Training Attendance




Classroom Training Attendance



Consider This...





Things to Think About

- Imbedded Logos
- Standards
- Content Development Workflow
- Centralized Training Website
 - UPK links
 - Printable step-by-step guides
 - Classroom training registration
 - Security roles information
 - Help ticketing system links
 - FAQ's
 - Contact Information



Caution

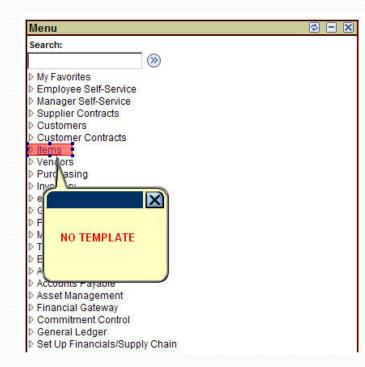


- Limited Browser Compatibility
 - Required Browser & Settings for Do It mode
- Miscellaneous Known Issues
 - Network/Domain-related
 - Dual monitors
 - Snag-It
 - Know It mode bubble placement
 - Multiple Installed UPK Versions



Resources

- <u>My Oracle Support</u>
- HEUG Listserv/Peers/Contacts
- Oracle UPK Forums
 - "No Template"
 - "UPK unexpectedly terminated"
 - "Profile already in use"
 - Print It mode download errors





FSUResources

- Developer How To Guides
- Florida State University UPK Standards
- <u>Florida State Training Website</u>
- <u>UPK Browser Compatibility Chart</u>







Questions?

Contact Information



Kelley Barton

E-mail: *ksbarton@admin.fsu.edu* Phone: 850.645.1473



This presentation and all Alliance 2010 presentations are available for download from the Conference Site

Presentations from previous meetings are also available